AX-LSPTA

Static Pressure Transmitter



Product Overview

The AX-LSPTA range of Pressure Transmitters are a cost effective pressure monitoring solution for liquids and nonaggressive, non-combustible gases. The units are available in a number of different ranges with either 4-20mA or 0-10Vdc output signals. Mechanical connection is via a 1/4" BSP male thread and electrical connection is made via a one metre flying lead cable or by a Hirschman plug.



Products Features

- Robust 316L stainless steel construction
- 1/4" BSP male connection

• 0-10Vdc and 4-20mA variants

15-36Vdc

 $>10k\Omega$

• Complete with 1m cable

Product Specifications

Range: 500mBar to 30Bar (higher ranges available upon request)

Proof pressure: 150% of FS
Burst pressure 300% of FS

4-20mA unit (2 wire) 0-10Vdc unit (3 wire)

Power Supply: 12–36Vdc

Output Load: <(Vsupply-12)/0.02A

Accuracy: $\pm 0.25\%$ typical

Pressure Connection: 1/4" BSP
Electrical Connection: 1m Cable

Material: 316L Stainless Steel

Operating Temperature: -20°C to +85°C

Dimensions: $67(L) \times 24mm \varnothing \text{ (max.)}$

Weight: 145grams

Protection: IP65

Approvals: CE

Country of Origin United Kingdom

Product Order Codes

Current output,4-20mA	Voltage output, 0-10Vdc	Description
AX-LSPTA-I-500m	AX-LSPTA-V-500m	Static Pressure Transmitter 0 to 500mbar
AX-LSPTA-I-1	AX-LSPTA-V-1	Static Pressure Transmitter 0 to 1bar
AX-LSPTA-I-2.5	AX-LSPTA-V-2.5	Static Pressure Transmitter 0 to 2.5bar
AX-LSPTA-I-4	AX-LSPTA-V-4	Static Pressure Transmitter 0 to 4bar
AX-LSPTA-I-6	AX-LSPTA-V-6	Static Pressure Transmitter 0 to 6bar
AX-LSPTA-I-10	AX-LSPTA-V-10	Static Pressure Transmitter 0 to 10bar
AX-LSPTA-I-16	AX-LSPTA-V-16	16 Static Pressure Transmitter 0 to 16bar
AX-LSPTA-I-25	AX-LSPTA-V-25	Static Pressure Transmitter 0 to 25bar
AX-LSPTA-I-30	AX-LSPTA-V-30	Static Pressure Transmitter 0 to 30bar

^{*} Add suffix "-P" after the part number for Hirschman Plug

AX-LSPTA

Static Pressure Transmitter

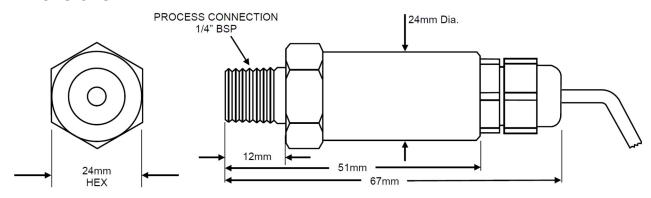


Installation

These transmitters should be installed by a suitably qualified technician in accordance with prevailing regulations and any guidelines for the equipment to which it is to be connected. These units are not suitable for use with mains voltage.

These transmitters are for use in systems under pressure and should be installed in accordance with practices relevant to the intended use only by persons qualified to do so. A typical use might be an LPHW system where the transmitter would be screwed directly into a 1/4" BSP socket in steel pipework using a sealing compound around the thread if appropriate. A hexagonal surface is cast into the body for turning the unit using a spanner. Gripping devices such as stilson wrenches or swan neck pliers must not be used on the smooth cylindrical part of the body as this can damage the transmitter.

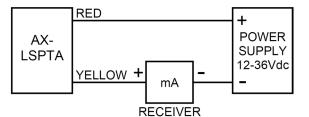
Dimensions



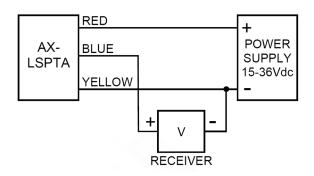
Connections

Wired: (1m cable supplied)

CURRENT OUTPUT



VOLTAGE OUTPUT



Hirschman Plug:

Datasheet Contents

Every effort has been taken in the production of this data sheet to ensure accuracy. Axio do not accept responsibility for any damage, expense, injury, loss or consequential loss resulting from any errors or omissions. Axio has a policy of continuous improvement and reserves the right to change this specification without notice.